

HALF-CELL MONOFACIAL MODULE

TYPE: STPXXXS - C72/Vmh

POWER OUTPUT

MAX EFFICIENCY

530-550W 21.3%



Features



High module conversion efficiency

Module efficiency up to 21.3% achieved through advanced cell technology and manufacturing process



Lower operating temperature

Lower operating temperature and temperature coefficient increases the power output



Suntech current sorting process

Up to 2% power loss caused by current mismatch could be diminished by current sorting technique to maximize system power output



Extended wind and snow load tests

Module certified to withstand extreme wind (2400 Pascal) and snow loads (5400 Pascal) *



Excellent weak light performance

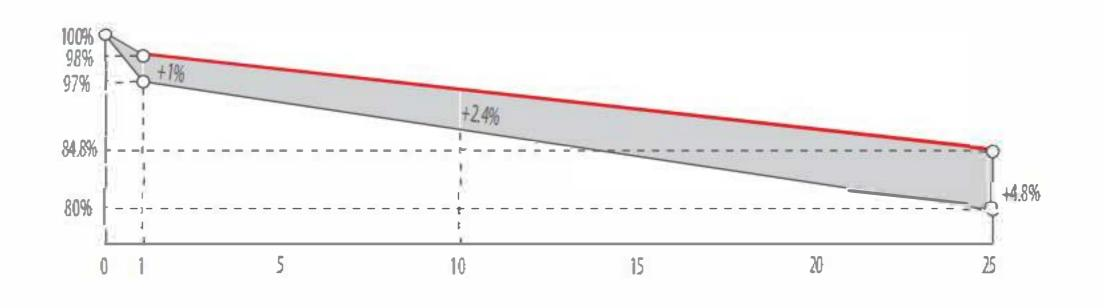
More power output in weak light condition, such as cloudy, morning and sunset



Withstanding harsh environment

Reliable quality leads to a better sustainability even in harsh environment like desert, farm and coastline

Industry-leading Warranty ***



- First year power degradation: 2%
- ◆ Annual degradation: 0.55%
- ◆ Product warranty: 12 years
- ◆ linear warranty: 25 years

Certifications and Standards

CE IEC 61730 IEC 61215

SA 8000 Social Responsibility Standards
ISO 9001 Quality Management System
ISO 14001 Environment Management System
ISO 45001 Occupational Henlth and Safety
IEC TS 62941 Guideline for moduledesign
qualification and type approval











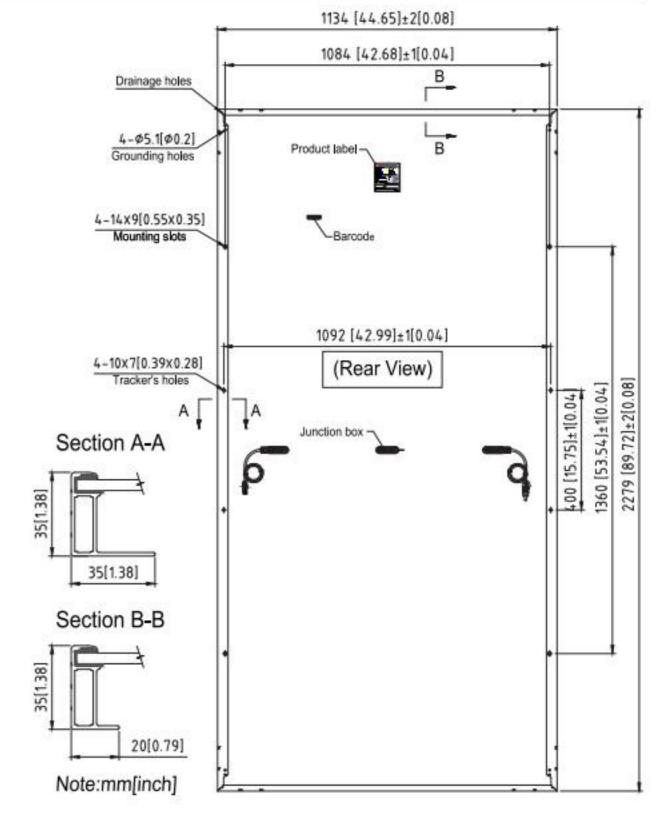




STPXXXS - C72/Vmh 530-550W

Mechanical Characteristics

Solar Cell	Monocrystalline silicon 182 mm	
No. of Cells	144 (6 × 24)	
Dimensions	2279 × 1134 × 35 mm (89.7 × 44.6 × 1.4 inches)	
Weight	27.5 kgs (60.6 lbs.)	
Front Glass	3.2 mm (0.126 inches) fully tempered glass	
Output Cables	4.0 mm ² , (-) 350 mm (+) 160 mm in length or customized length	
Junction Box	IP68 rated (3 bypass diodes)	
Operating Module Temperature	-40 °C to +85 °C	
Maximum System Voltage	1500 V DC (IEC)	
Maximum Series Fuse Rating	25 A	
Power Tolerance	0/+5 W	



For tracker installation, please turn to Suntech for mechanical load information.

Electrical Characteristics

Module Type	STP 550 S-C72/Vmh		STP 545 S-C72/Vmh		STP 540 S-C72/Vmh		STP 535 S-C72/Vmh		STP 530 S-C72/Vmh	
Testing Condition	STC	NMOT								
Maximum Power (Pmax/W)	550	415.0	545	411.5	540	408.0	535	404.3	530	400.6
Optimum Operating Voltage (Vmp/V)	42.05	38.9	41.87	38.7	41.75	38.6	41.57	38.4	41.39	38.2
Optimum Operating Current (Imp/A)	13.08	10.67	13.02	10.63	12.94	10.58	12.87	10.53	12.81	10.47
Open Circuit Voltage (Voc/V)	49.88	46.9	49.69	46.7	49.54	46.5	49.39	46.4	49.24	46.3
Short Circuit Current (Isc/A)	14.01	11.22	13.96	11.18	13.89	11.13	13.83	11.08	13.76	11.02
Module Efficiency (%)	2	1.3	21.1		20.9		20.7		20.5	

STC: Irradiance 1000 W/m², module temperature 25 °C, AM=1.5; NMOT: Irradiance 800 W/m², ambient temperature 20 °C, AM=1.5, wind speed 1 m/s; Tolerance of Pmax is within +/- 3%;

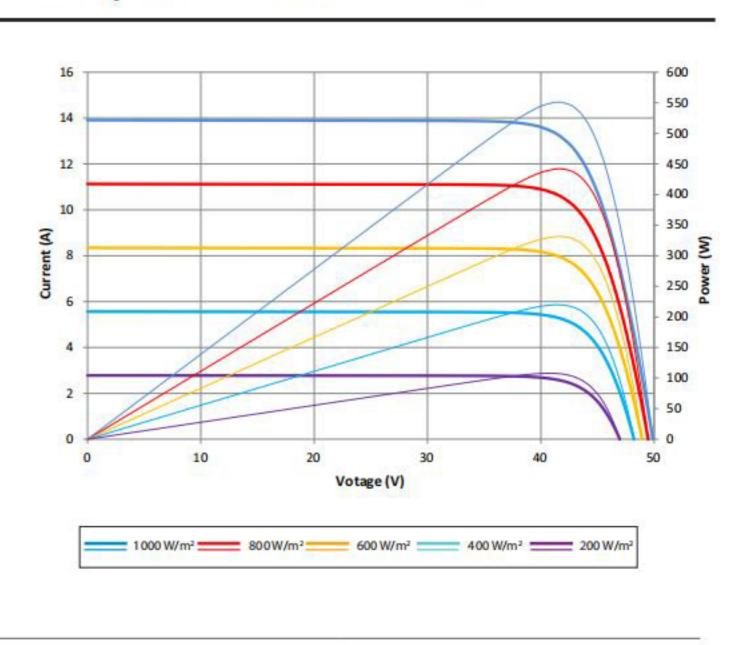
Temperature Characteristics

Nominal Module Operating Temperature (NMOT)	42 ± 2 °C	
Temperature Coefficient of Pmax	-0.34%/°C	
Temperature Coefficient of Voc	-0.26%/°C	
Temperature Coefficient of Isc	0.050%/°C	

Packing Configuration

Container	40 'HC
Pieces per pallet	31
Pallets per container	20
Pieces per container	620
Packaging box dimensions	2310×1130×1255 mm
Packaging box weight	902 kg

Graphs Current-Voltage & Power-Voltage Curve (550S)



Information on how to install and operate this product is available in the installation instruction. All values indicated in this data sheet are subject to change without prior announcement. The specifications may vary slightly. All specifications are in accordance with standard EN 50380. Color differences of the modules relative to the figures as well as discolorations of/in the modules which do not impair their proper functioning are possible and do not constitute a deviation from the specification.